TRP MAY 2025 MONTHLY - STAGE 1 - OPEN RANGE

AMMO: 10 RIFLE, 10 PISTOL, 4+ SHOTGUN

CD/SS - 6 Rifle

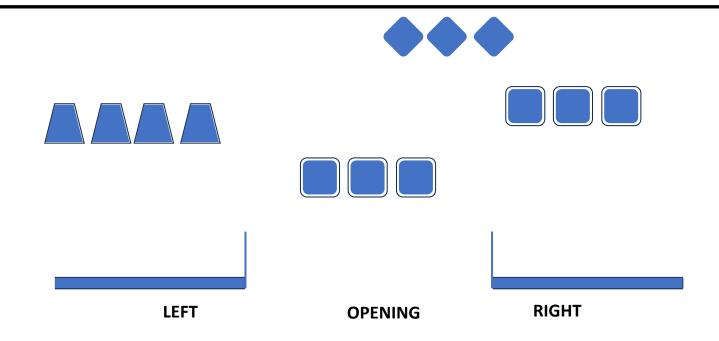
PISTOLS: HOLSTERED

RIFLE: STAGED ON RIGHT SHELF

SHOTGUN: STAGED ON LEFT SHELF

SHOOTER STARTS: POSITION OF CHOICE, HANDS ON HAT STARTING LINE: BARBED WIRE MAKES GOOD NEIGHBORS

- SHOOTER CHOICE OF GUN ORDER, RIFLE NOT LAST.
- PISTOLS FROM CENTER OPENING, ENGAGE THE PISTOL TARGETS IN A DOUBLE TAP NEVADA SWEEP, STARTING ON EITHER END
- RIFLE, FROM RIGHT OF OPENING, ENGAGE RIFLE TARGET PER PISTOL INSTRUCTIONS.
- SHOTGUN, FROM LEFT OF OPENING KD THE SG TARGETS ANY ORDER.
- CD/SS WITH RIFLE FROM RIGHT OF OPENING ENGAGE THE TARGETS IN A DOUBLE TAP SWEEP STARTING ON EITHER END.



TRP MAY 2025 MONTHLY - STAGE 2 - BUCKBOARD

AMMO: 10 RIFLE, 10 PISTOL, 4+ SHOTGUN

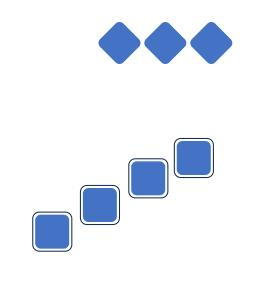
CD/SS - 5 Rifle

PISTOLS: HOSLTERED OR IN HAND(S) RIFLE: ON BUCKBOARD OR IN HANDS SHOTGUN: ON HORSE OR IN HANDS

SHOOTER STARTS: GUN OF CHOICE IN HANDS STARTING LINE: GOD BLESS AMERICA

AT THE BUZZER:

- FROM BUCKBOARD, USING BOTH RILE AND PISTOLS, ENGAGE THE TARGETS IN A MAGA SWEEP STARTING ON EITHER END. EX: 4-5-4-7 1111-22222-3333-4444444
- SHOTGUN FROM HORSE KD SG TARGETS IN AN ORDER
- CD/SS ENGAGE PISTOL TARGETS IN A 4-5-1 SWEEP FROM EITHER END. WITH RIFLE ENGAGE THE CD TARGETS IN A 1-2-2 SWEEP FROM EITHER END







HORSE

TRP MAY 2025 MONTHLY - STAGE 3 - CEMETERY

AMMO: 10 RIFLE, 10 PISTOL, 4+ SHOTGUN

CD/SS - 6 Rifle

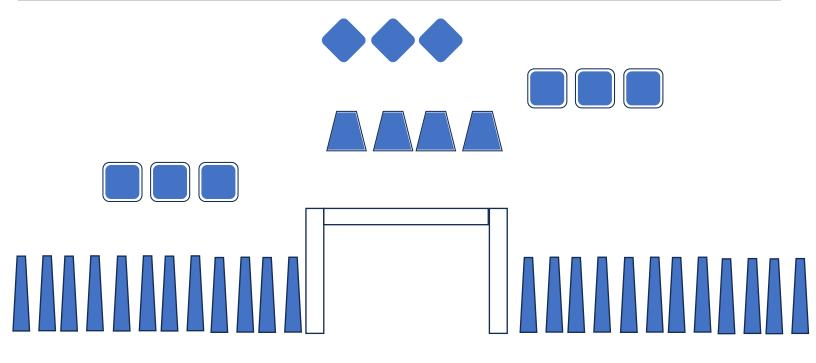
PISTOLS: HOLSTERED

RIFLE: STAGED ON A SHELF

SHOTGUN: STAGED ON A SHELF

SHOOTER STARTS: NOT TOUCHING GUNS OR AMMO STARTING LINE: GO GET A SHOVEL

- WITH RIFLE NOT LAST
- PISTOLS FROM LEFT OF OPENING, ENGAGE PISTOL TARGETS BY ALTERNATING SINGLE TAPS ON EACH OUTSIDE TARGET FOR ROUNDS, THEN PLACING 5 ROUNDS ON THE CENTER TARGET.
- RIFLE FROM RIGHT OF OPENING, ENGAGE RIFLE TARGETS PER PISTOL INSTRUCTIONS.
- SHOTGUN, FROM CENTER OPENING, KD SG TARGETS.
- CD/SS SINGLE TAP EACH OUTSIDE TARGET, THEN PLACE 4 ROUNDS ON CENTER TARGET



TRP MAY 2025 MONTHLY – STAGE 4 – GENERAL STORE

AMMO: 10 RIFLE, 10 PISTOLS, 4+ SHOTGUN

CD/SS - 5 Rifle

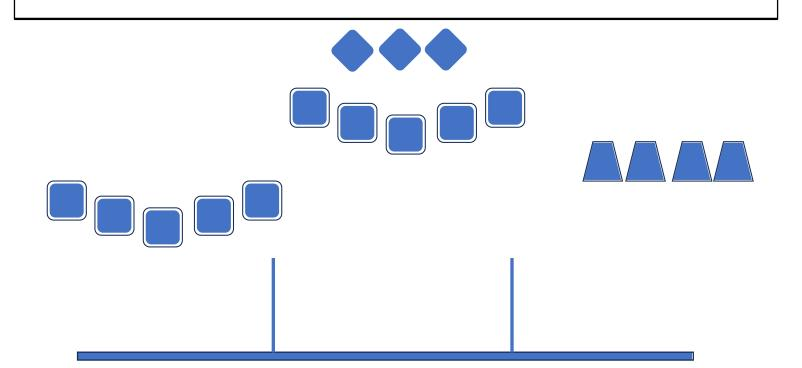
PISTOLS: HOLSTERED OR IN HAND(S)

RIFLE: STAGED IN CENTER OPENING OR IN HANDS

SHOTGUN: STAGED ANYWHERE OR IN HANDS

SHOOTER STARTS: GUN IN HANDS AT POSITION OF CHOICE STARTING LINE: BRING THE WAGON AROUND BACK

- WITH RIFLE NOT LAST
- PISTOLS, FROM LEFT OPENING ENGAGE 3 LEFT MOST TARGETS IN A NEVADA SWEEP FROM EITHER END FOR 5 ROUNDS, THEN REPEAT ON THE 3 RIGHT MOST TARGETS
- FROM CENTER OPENING WITH RIFLE, ENGAGE RIFLE TARGETS PER PISTOL INSTRUCTIONS
- WITH SHOTGUN, FROM RIGHT OPENING, KD THE SG TARGETS.
- CD/SS ENGAGE THE RIFLE TARGETS IN A NEVADA SWEEP FROM EITHER END



TRP MAY 2025 MONTHLY – STAGE 5 - SALOON

AMMO: 10 RIFLE, 10 PISTOL, 4+ SHOTGUN

CD/SS - 6 Rifle

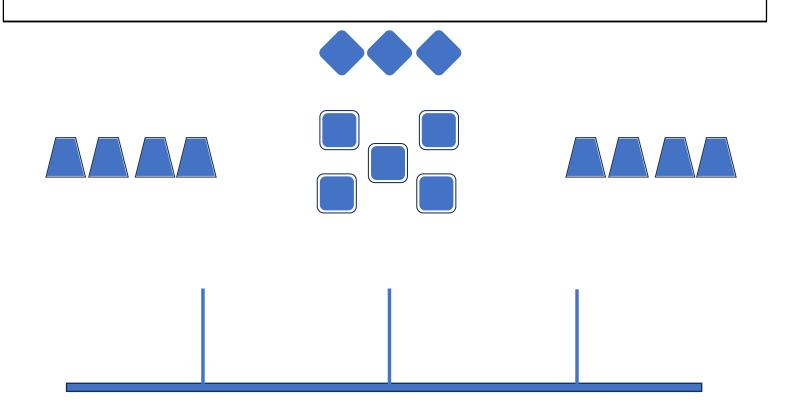
PISTOLS: HOLSTERED

RIFLE: STAGED IN WINDOW 2 OR 3

SHOTGUN: STAGED IN WINDOW 2 OR 3

SHOOTER STARTS: HANDS TOUCHING SHELF STARTING LINE: YOU'RE A CARD CHEAT

- WITH RIFLE NOT LAST SHOOTER USE EITHER WINDOWS 1&2 OR 3&4
- USING PISTOLS AND RIFLE FROM EITHER WINDOW 2 OR 3, ENGAGE ALL TARGETS WITH 4 ROUNDS EACH
- SHOTGUN, KD ALL SG TAGETS FROM WINDOW 1 OR 4
- CD/SS ENGAGE THE CD TARGETS WITH 2 ROUNDS EACH



TRP May 2025 Monthly – STAGE 6 - BOARDWALK

AMMO: 10 RIFLE, 10 PISTOL, 4+ SHOTGUN

CD/SS - 6 Rifle

PISTOLS: HOLSTERED

RIFLE: STAGED IN WINDOW 2

SHOTGUN STAGED IN WINDOW 3

SHOOTER STARTS: TEXAS SURRENDER OR TOUCHING LONG GUN FLAT ON SHELF

STARTING LINE: THE TRAINS BEEN ROBBED

- WITH RIFLE NOT LAST
- PISTOLS FROM WINDOW 2, ENGAGE PISTOL TARGETS IN A REGRESSIVE SWEEP FROM EITHER END. EX 1111-222-33-4
- RIFLE FROM WINDOW 2 ENGAGE THE RIFLE TARGETS PER PISTOL INSTRUCTIONS
- SHOTGUN, FROM WINDOW 3, KD THE SG TARGETS IN ANY ORDER.
- CD/SS FROM WINDOW 2, ENGAGE THE TARGETS IN A REGRESSIVE SWEEP FROM EITHER END. EX: 111-22-3

