JANUARY 2024 MONTHLY – STAGE 1 - CEMETERY

AMMO: 10 PISTOL, 10 RIFLE, 4+ SHOTGUN

Cody Dixon - 5 Rifle

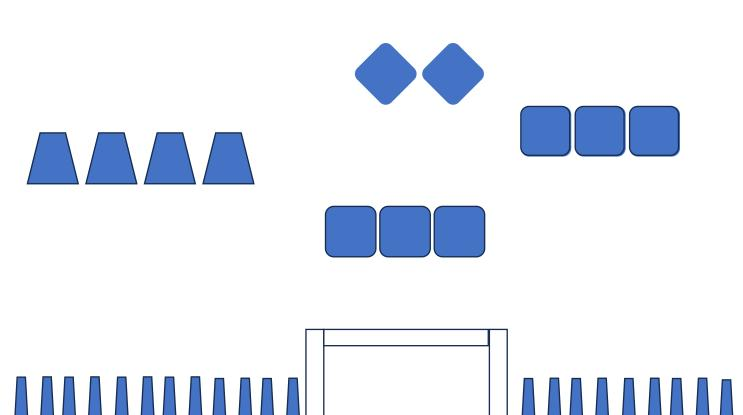
PISTOLS: HOLSTERED

RIFLE: STAGED ON RIGHT SHELF

SHOTGUN: STAGED ON LEFT SHELF

SHOOTER STARTS: IN CENTER OPENING AT TEXAS SURRENDER STARTING LINE: HERE'S TO A GREAT YEAR!

- FROM CENTER OPENING, ENGAGE PISTOL TARGETS BY DOUBLE TAPPING THE CENTER TARGET, THEN TRIPLE TAPPING <u>AN</u> OUSIDE TARGET, THEN REPEAT USING THE OTHER OUTSIDE TARGET. EX: 22-111-22-333
- FROM RIGHT OF OPENING, ENAGE RIFLE TARGETS PER PISTOL INSTRUCTIONS
- FROM LEFT OF OPENING, KNOCK DOWN ALL SHOTGUN TARGETS
- CODY DIXON: DOUBLE TAP ONE TARGET THEN TRIPLE TAP THE OTHER.



JANUARY 2024 MONTHLY – STAGE 2 - JAIL

AMMO: 10 PISTOL, 10 RIFLE AND 4+ SHOTGUN

Cody Dixon - 6 Rifle

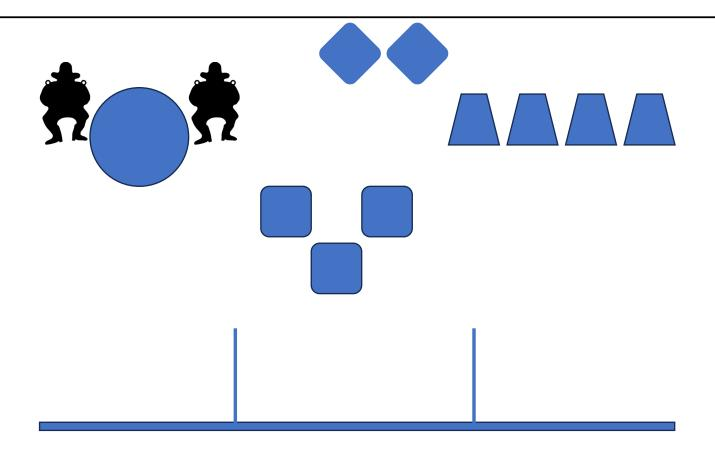
PISTOLS: HOLSTERED

RIFLE: STAGED ON LEFT SHELF

SHOTGUN: STAGE ON RIGHT SHELF

SHOOTER STARTS: HANDS TOUCHING HAT STARTING LINE: CATTLE RUSTL'N DONT PAY

- WITH RIFLE ENGAGE TARGETS IN A DOUBLE TAP NEVADA SWEEP FROM EITHER END (SWINGER IS NOT SWINGING)
- FROM MIDDLE OPENING, ENGAGE PISTOL TARGETS PER RIFLE INSTRUCTIONS
- FROM RIGHT OPENING, KNOCKDOWN ALL SHOTGUN TARGETS.
- CODY DIXON: ALTERNATE DOUBLE TAPS FOR 6 ROUNDS



JANUARY 2024 MONTHLY – STAGE 3 – GENERAL STORE

AMMO: 10 PISTOL, 10 RIFLE AND 4+ SHOTGUN

Cody Dixon - 6 Rifle

PISTOLS: HOLSTERED

RIFLE: STAGED IN MIDDLE OPENING

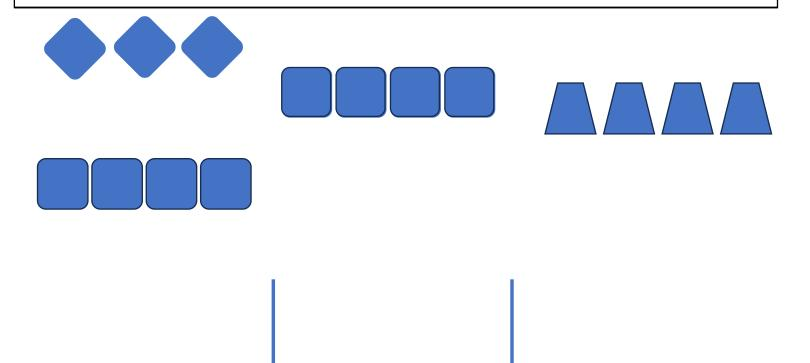
SHOTGUN: IN HANDS

SHOOTER STARTS: SHOTGUN IN HANDS
STARTING LINE: THESE PRICES ARE OUT OF HAND

AT THE BUZZER:

- FROM RIGHT OPENING, KNOCK DOWN ALL SHOTGUN TARGETS.
- FROM CENTER OPENING, ENGAGE RIFLE TARGETS IN A REGRESSIVE SWEEP STARTING ON EITHER END. EX: 1111-222-33-4
- FROM LEFT OPENING, ENGAGE PISTOL TARGETS PER RIFLE INSTRUCTIONS
- CODY DIXON: REGRESSIVE SWEEP FROM EITHER END.

EX: 111-22-3



JAN 2024 MONTHLY – STAGE 4 - SALOON

AMMO: 10 PISTOL, 10 RIFLE, 4+ SHOTGUN

Cody Dixon - 5 Rifle

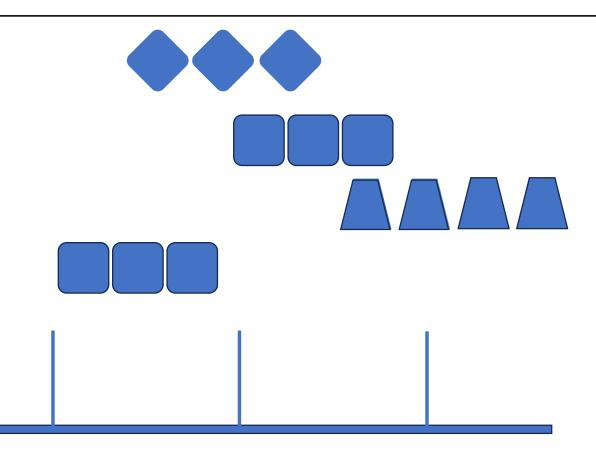
PISTOLS: HOLSTERED

RIFLE: STAGED IN OPENING 3

SHOTGUN: STAGED ANYWHERE SAFE

SHOOTER STARTS: POSITION OF CHOICE, HANDS ON HAT STARTING LINE: ALL OUT OF WHISKEY

- SHOOTERS CHOICE OF GUN ORDER, RIFLE NOT LAST
- SHOTGUN FROM OPENING 4, KNOCK DOWN SHOTGUN TARGETS
- RIFLE FROM OPENING 3, ENGAGE TARGETS IN A 4-2-4 SWEEP FROM EITHER END
- PISTOLS FROM OPENING 2, ENGAGE TARGETS PER RIFLE INSTRUCTIONS
- CODY DIXON: 2-1-2 SWEEP FROM EITHER END



JANUARY 2024 MONTHLY – STAGE 5 - BOARDWALK

AMMO: 10 PISTOL, 10 RIFLE, 4+ SHOTGUN PISTOLS: Cody Dixon - 5

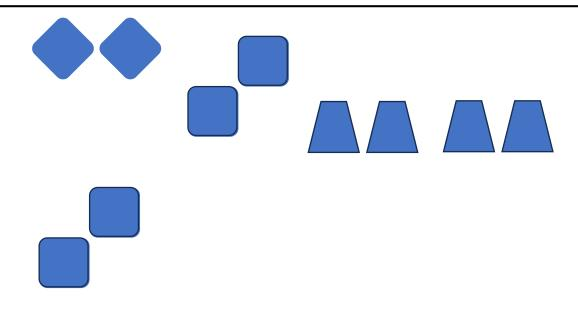
HOLSTERED Rifle

RIFLE: STAGED IN WINDOW 2 SHOTGUN: STAGED ANYWHERE

SHOOTER STARTS: BOTH HANDS TOUCHING RIFLE FLAT ON THE SHELF

STARTING LINE: I'LL TAKE A TICKET TO ANYWHERE

- WITH RIFLE FROM WINDOW 2, ENGAGE THE RIFLE TARGETS IN TWO IDENTICAL 2-3 SWEEPS FROM EITHER END
- WITH PISTOLS FROM WINDOW 2, REPEAT RIFLE INSTRUCTIONS
- KNOCK DOWN SHOTGUN TARGETS FROM WINDOW 3
- CODY DIXON: 2-3 SWEEP FROM EITHER END EX: 11-222



JANUARY 2024 MONTHLY - STAGE 6 - CORRAL

AMMO: 10 PISTOL, 10 RIFLE, 4+ SHOTGUN

Cody Dixon - 6 Rifle

PISTOLS: HOLSTERED

RIFLE: STAGED ON SHELF IN LEFT PEN

SHOTGUN: STAGE ON TROUGH

SHOOTER STARTS: TEXAS SURRENDER STARTING LINE: SADDLE MY HORSE

- WITH RIFLE, SINGLE TAP THE FRONT TARGETS, THEN DOULBE TAP A BACK TARGET, THEN REPEAT WITH THE OTHER BACK TARGET
- FROM TROUGH WITH SHOTGUN, KNOCK DOWN ALL SHOTGUN TARGETS
- WITH PISTOLS FROM RIGHT OF TROUGH, ENGAGE PISTOL TARGETS PER RIFLE INSTRUCTIONS.
- CODY DIXON: SINGLE TAP THE TWO OUTSIDE TARGETS, THEN SINGLE TAP THE CENTER TARGET, THEN REPEAT

